

Study on Removal of Organics of Different Molecular Weight by Coagulation-Membrane Filtration Process

Lin Yang, Bin Sun & Weiping Huang

College of Environment and Chemical Engineering

Tianjin Polytechnic University, Tianjin 300160, China

Abstract

This paper compares the difference in membrane flux between direct membrane filtration and coagulation-membrane filtration, and investigates the removal of organics of different molecular weight by coagulation-membrane filtration process, in turn studies the fouling removal mechanism of coagulation process. The results indicate that for COD removal from raw water, coagulation is effective mainly on the organics of molecular weight higher than 10 kDa, and membrane filtration is effective mainly on the organics of molecular weight between 30 kDa and 100 kDa and higher than 100 kDa; as for UV_{254} removal, coagulation is effective mainly on the organics of high molecular weight, and membrane filtration is effective mainly on the organics of molecular weight between 1 kDa and 100 kDa. Therefore, it proves that the high molecular organics are mainly responsible for the membrane fouling.

Keywords: Coagulation, Membrane filtration, Membrane fouling, Molecular weight distribution of organics

Preface

In-depth membrane cleaning process mainly includes pretreatment process and membrane filtration process. Pretreatment process is used to remove the foulants that have adverse effects on the subsequent membrane assembly, as well as the large-size or high-molecular foulants that can not be removed by membrane filtration process. Membrane filtration process is only used to remove the foulants that have suitable particle size for the membrane interception. Application of pretreatment process, as possible as it can, prolongs the service life and increases the processing efficiency of membrane (Shao, 2002, p. 30-32; Shao, 2001, p.26-27). As a type of pretreatment process for membrane filtration, coagulation has been widely applied in the processing of drinking water. Coagulation can remove not only suspensions and colloids, but also part of the organics from water. As a result, it can effectively lower the membrane fouling.

The molecular weight (MW) of organics in raw water has a certain effect on the membrane fouling. Therefore, coagulation pretreatment can slow down the decline of membrane flux. Kerry J Howe et al (2002, p. 3571-3576) separated the organics in natural water with ultrafiltration membranes of different MWCO (molecular weight cut-off) into different groups of 3,000 kDa, 10,000 kDa, 30,000 kDa and 100,000 kDa, conducted a filtration experiment for each fraction, and found out that the decline of membrane flux increases with the rise of MW of organics. Wei et al (2000, p. 5043-5050) reported that the high molecular humus resulted in severe membrane fouling. However, Carroll et al (2000, p. 2861-2868) reported that the most severe membrane fouling resulted from the low molecular hydrophilic organics. By investigating the change of membrane flux, as well as the change of organics of different MW after coagulation, this paper studies the fouling removal mechanism of coagulation process.

1. Experiment

1.1 Quality of raw water

The studied water sample is from Lake Pan at Tianjin Polytechnic University. Its water quality during experiment is shown in table 1.

1.2 Determination of MW

MW distribution is determined by ultrafiltration process (Table 2). The Millipore Ultrafiltration Membranes are provided by SINAP (Shanghai).

1.3 Determination method and equipment

The turbidity is determined with Hach turbidimeter; UV_{254} is determined with UV-2450 ultraviolet spectrophotometer; COD_{Mn} is determined by the acidic potassium permanganate method; and TMP (transmembrane pressure) is determined with U-gauge.

PVDF hollow fiber membrane is provided by MOTIMO Membrane Technology Institute of Tianjin Polytechnic University. It has an inner diameter of 0.6 mm, an outer diameter of 1.1 mm, and an average pore size of $0.2 \mu \text{m}$.

2. Result and discussion

2.1 Effects of coagulation on the decline of membrane fouling

Respectively drive the raw water and the supernatant obtained by coagulation with 45 mg/L FeCl_3 across the microfiltration membrane. The effects of coagulation had been continuously investigated for 11 hours. Measure TMP with U-gauge every 10 minutes under the conditions that the filtration cycle is 1 hour, backflushing time is 5 minutes, and backflushing pressure is 1.2 times of initial pressure. Calculate the decay rate of membrane flux. Figure 1 exhibits the changes of membrane flux of the raw water and the supernatant obtained after coagulation.

Figure 1 indicates that the membrane flux of the raw water declines very rapidly, and is only 74% of the initial membrane flux after the first filtration cycle. Although recovered to 87% after backflushing, it still declines to 44% at the end of the whole operation period. Whereas, the membrane flux of the supernatant obtained after coagulation is stable and over 90% during the whole operation period. It proves that coagulation can remarkably increase the membrane flux.

2.2 The removal of organics of different MW from raw water directly by membrane filtration

The removal of organics from raw water with microfiltration membrane is shown in figure 2 and figure 3. Figure 2 reveals that COD of the lake mainly results from the organics of MW less than 1 kDa or 10~30 kDa; whereas UV₂₅₄ mainly results from the organics of MW less than 1 kDa or 3~10 kDa. Therefore, the soluble organics in the lake mainly are the low molecular organics. This result is in accordance with the previous reports. Without considering industrial wastewater and domestic wastewater, organics in lake mainly result from the soil organics and the metabolites of algae and hydrophyte. Soil organics, generally, aromatic compounds, come from the soil-contacted groundwater or rainwater, and mainly consist of humic acid. Most of them have low MW of hundreds or thousands Dalton (Stuart W Krasner et al, 1996, p. 66-79).

From figure 2, we can see that membrane filtration has a little effect on the COD removal from raw water, especially on the organics of MW higher than 100 kDa and $30\sim100$ kDa. Figure 2 also exhibits that COD in the effluent water during the latter 2 hours is much lower than that during the former 2 hours, and membrane filtration has an obvious effect on the organics of MW higher than 100 kDa and $30\sim100$ kDa during the latter 2 hours. This is probably because the membrane pores are blocked with some high molecular organics and become smaller at the beginning of the filtration, and able to filtrate more organics, in turn improve the quality of effluent water. It indicates that membrane filtration has an excellent effect on the removal of high molecular COD.

Figure 3 also exhibits that membrane filtration has a little effect on the removal of UV_{254} , especially on the organics of MW 3~10 kDa and 1~3 kDa. It indicates that for UV_{254} removal, membrane filtration is effective mainly on the low molecular organics. This probably results from the membrane absorption. Similar to figure 2, the quality of the latter effluent water is much better than that of the initial effluent water.

2.3 The removal of organics of different MW from raw water by coagulation-membrane filtration

2.3.1 The removal of organics of different MW from raw water by coagulation

Add 45 mg/L FeCl₃ into the raw water. The MWD of organics in the supernatant obtained by coagulation is shown in figure 4 and figure 5.

From figure 4 and figure 5, we can see that coagulation has a good effect on the removal of COD and UV_{254} . The removal rates of them are over 50%. As for COD removal, coagulation has an obvious effect on the organics of MW higher than 100 kDa, 10~30 kDa and less than 1 kDa, but almost no effect on the organics in other MW range. However, for UV_{254} removal, coagulation has an obvious effect on all organics, especially on the organics of MW higher than 100 kDa, 30~100 kDa, almost all of them can be removed.

The difference in the removal effect between COD and UV_{254} is mainly because they result from different organics. UV_{254} mainly comes from the polar group-contained organics (carbonhydroxyl organics or hydroxyl organics, for example) which is electronegative in the natural water. COD mainly results from the various soluble organics. Robert L Sinsabaugh reported that coagulation had an obvious effect on the removal of hydrophilic organics and hydrophobic organics, but a poor effect on the removal of neutral organics (Dong et al, 2002, p. 29-31). Therefore, coagulation process is generally used to remove the organics of MW higher than 10 kDa and less than 1 kDa.

2.3.2 Comparison among the removal rates of organics of different MW

From table 3, we can see that the COD removal rate by coagulation is up to 56%, and coagulation is effective mainly on the removal of organics of MW higher than 100 kDa, 10~30 kDa and less than 1 kDa. It proves that the COD removal effect by coagulation is better than that by direct membrane filtration. Table 3 also reveals that the COD removal rate

from the supernatant by membrane filtration, similar to that from the raw water by direct membrane filtration, is about 10% at the beginning, then rises up to 20% after a certain time of operation. In addition, the membrane filtration is proved to be effective mainly on the removal of organics of MW higher than 100 kDa, even results in a negative removal rate of organics of MW between 10 kDa and 30 kDa. This result is in accordance with the obvious reports (He, Beiping, 1996). It is probably because the organics in this MW region are susceptible to being absorbed into membrane hole, which leads to a negative removal rate of organics within a certain time.

From table 4, we can see that the UV₂₅₄ removal rate by coagulation is up to 52%, and coagulation is effective mainly on the removal of organics of MW higher than 10 kDa. Table 4 also reveals that direct membrane filtration is effective mainly on the removal of organics of MW 1~3 kDa from the raw water; whereas membrane filtration after coagulation is effective mainly on the removal of organics of MW 1~100 kDa from the supernatant, and the UV₂₅₄ removal rate can reach 100% by the end of the operation in most cases. It is probably because the organics of MW higher than 100 kDa, 30~100 kDa and 10~30 kDa has been removed by coagulation, and the rest is intercepted by the membrane whose holes have been partially blocked and become smaller.

Based on an overall consideration of table 3 and table 4, it is concluded that coagulation is effective on lowering the membrane fouling because coagulation works well on the removal of organics of MW higher than 10 kDa and less than 1 kDa, and it is mainly the high molecular organics that result in fouling on the membrane.

3. Conclusion

(1) The result of screening experiment indicates that Lake Pan mainly consists of the organics of MW less than 1 kDa.

(2) Coagulation can effectively prevent membrane from fouling, and the removal rate of organics by coagulation is over 50%. As for COD removal, coagulation is effective mainly on the organics of MW higher than 100 kDa, 10~30 kDa and less than 1 kDa; whereas for UV₂₅₄ removal, coagulation is effective mainly on the high molecular organics.

(3) Membrane filtration has a poor effect on the removal of soluble organics. As for COD removal, it has an effect mainly on the organics of MW higher than 100 kDa and $30\sim100$ kDa; whereas for UV 254 removal, it has an effect mainly on the organics of MW $1\sim3$ kDa and $3\sim10$ kDa.

(4) The results of study indicate that the organics removal rate by membrane filtration is about 10% at the beginning, then rises up to 20% after a certain time of operation.

(5) Coagulation-membrane filtration can not only prevent membrane from fouling, but also remove the soluble organics from water. The total removal rate by coagulation-membrane filtration is up to about 75%.

References

Carroll T, Gray S R, Bolto B A, Booker N A & King S. (2000). The fouling of microfiltration membranes by NOM after coagulation treatment. *Water Research*, 34(11), 2861-2868.

Dong, Bingzhi, CAO, Dawen & FAN Jinchu. (2002). Optimum dosage and pH for the removal of organic substance by enhanced coagulation. *Industrial Water Treatment*, 22(6), 29-31.

He, Beiping. (1996). Study on Correlation between Characteristics of Organics in Water and Purifying Process of Drinking Water. Beijing: Environmental Engineering Department of Tsinghua University.

Kerry J H & Mark M C. (2002). Fouling of microfiltration and ultrafiltration membranes by natural waters. *Environmental Science and Technology*, 36(16), 3571-3576.

Krasner S W, Croue J P, Buffle J & Perdue E M. (1996). Three approaches for characterizing NOM. American Water Works Association Journal, 88(6), 66-79.

Shao, Gang. (2001). Membrane Technologies for Water Processing. Beijing: Metallurgical Industry Press, p. 26-27.

Shao, Gang. (2002). *Membrane Technologies for Water Processing and Their Application Examples*. Beijing: Chemical Industry Press, p. 30-32.

Wei Y & Andrew L Z. (2000). Humic acid fouling during ultrafiltration. *Environmental Science and Technology*, 34, 5043-5050.

Γ	Items	рН	Turbidity (NTU)	$COD_{Mn} (mg/L)$	$UV_{254} (cm^{-1})$
	Range	7.92~8.19	2.67~3.26	5.10~7.97	0.114~0.176
	Average	8.055	2.965	6.535	0.145

Table 1. The quality of water from Lake Pan

Membrane specifications	Membrane materials	MWCO of organics			
Microfiltration membrane (0.45 µm)	Cellulose acetate (CA)	Particle size is larger than 0.45 µm			
Ultrafiltration membrane (100,000)	Polysulfone (PM)	>100 kDa			
Ultrafiltration membrane (30,000)	Polysulfone (PM)	>30 kDa			
Ultrafiltration membrane (10,000)	Polysulfone (PM)	>10 kDa			
Ultrafiltration membrane (3,000)	Polysulfone (PM)	>3 kDa			
Ultrafiltration membrane (1,000)	Polysulfone (PM)	>1 kDa			

Table 2. Material and MWCO of membrane

* 1 Dalton = 1.66×10^{-27} kg

Table 3. COD removal rate in different MW range by coagulation, direct membrane filtration and coagulation-membrane filtration

	>100 kDa	30~100 kDa	10~30 kDa	3~10 kDa	1~3 kDa	<1 kDa	Total removal rate
By direct membrane filtration (the former 2 hours)	33.2%	41.3%	17.4%	2.2%		2.2%	8.4%
By direct membrane filtration (the latter 2 hours)	79.5%	86.0%	18.7%	5.5%		16.5%	24.8%
By coagulation	80.3%	11.8%	85.6%	20.2%	40.0%	57.6%	56.4%
By coagulation-membrane filtration (the former 2 hours)	0.0%	14.9%	11.3%	30.8%	11.1%	5.1%	9.0%
By coagulation-membrane filtration (the latter 2 hours)	92.4%	53.0%	30.9%	26.3%		8.3%	19.1%

Table 4. UV_{254} removal rate in different MW range by coagulation, direct membrane filtration and coagulation-membrane filtration

	>100 kDa	30~100 kDa	10~30 kDa	3~10 kDa	1~3 kDa	<1 kDa	Total removal rate
By direct membrane filtration (the former 2 hours)	10.0%	0	28.6%	32.1%	53.8%	1.3%	14.1%
By direct membrane filtration (the latter 2 hours)	20.0%	25.0%	0	39.3%	53.8%	6.3%	18.3%
By coagulation	70.0%	75.0%	71.4%	67.9%	38.5%	43.8%	52.1%
By coagulation-membrane filtration (the former 2 hours)	0	0	100%	55.6%	25.0%	0	13.2%
By coagulation-membrane filtration (the latter 2 hours)	33.3%	100%	0	100%	75.0%	4.4%	29.4%

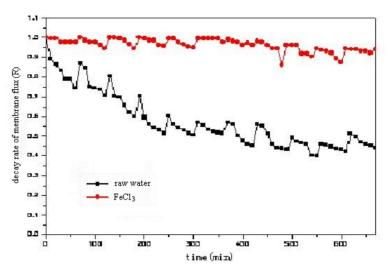


Figure 1. The effect of coagulation on membrane flux

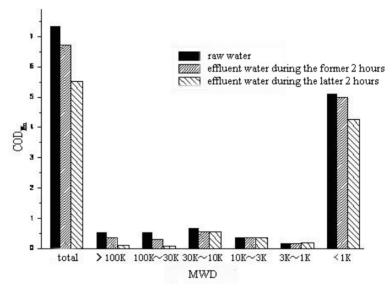


Figure 2. COD removal from raw water by direct membrane filtration

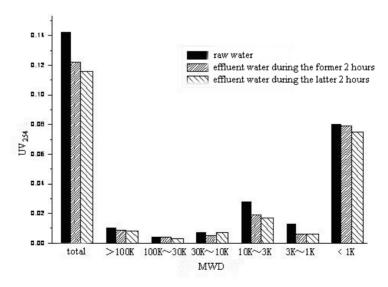
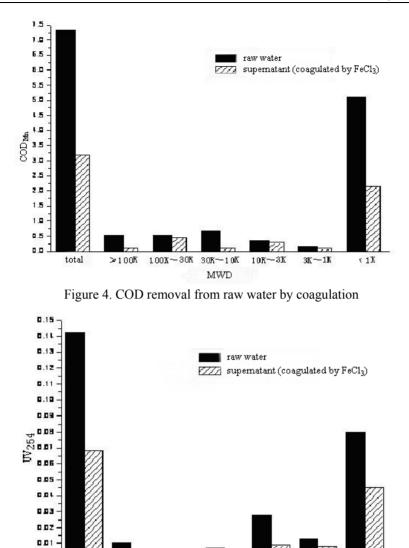


Figure 3. UV₂₅₄ removal from raw water by direct membrane filtration



 $$\rm MWD$$ Figure 5. $\rm UV_{254}$ removal from raw water by coagulation

ЗК~іК

< i K

> 100K 100K~30K 30K~10K 10K~3K

0.00

total